

Middle Schools

2017 Parent Climate Survey Spring 2017



Report created by Panorama Education





Summary

Topic Description	Results	Benchmark
Communication with school		
	86%	
Demographics		
Overall quality		
	74%	
Physical safety		
	89%	
Quality education		
	83%	
Relationships/ respect		
	85%	
School leadership		
	90%	





Supportive place

80%

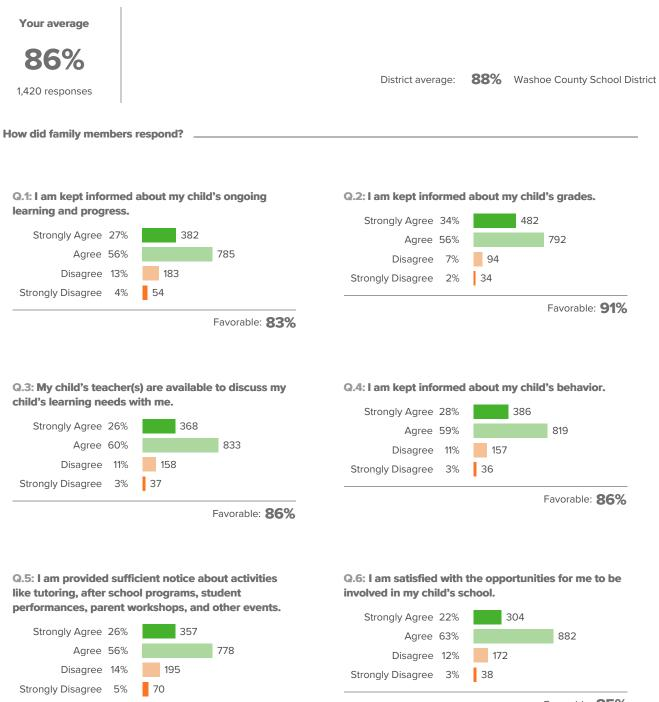
Transportation

87%

1,420 family member responses



Communication with school

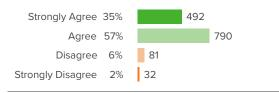


Favorable: 81%

Favorable: **85%**

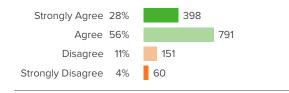


Q.7: Teachers at my child's school update grades and assignments on the Infinite Campus Parent Portal at least twice a month.



Favorable: 92%

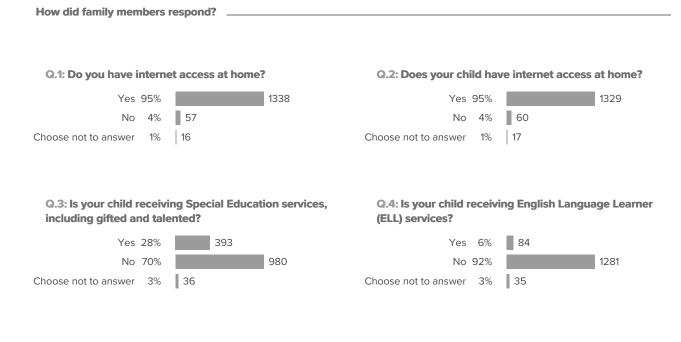
Q.8: Overall, I am satisfied with the communication between this school and me.



Favorable: 85%



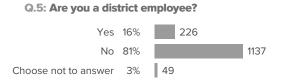
Demographics





Q.6: How could your child's school do a better job of partnering with you in your child's education? (Please SELECT ALL THAT APPLY)

SELECT ALL THAT		
I want more opportunities to volunteer in the school district.	5%	106
I want more ideas for ways I can support my child's learning at home.	17%	376
I would like more opportunities to partner with my child's teacher to set educational goals for my child.	20%	437
I want more opportunities to understand the process for getting into college.	15%	319
I want more opportunities to understand the transition from Pre-K to elementary school, elementary to middle school or middle school to high school.	9%	195
I want more opportunities to participate in helping to form school policies.	7%	162
None of the above. I am satisfied with the opportunities I have to be involved in my child's education.	22%	472
Other	5%	113

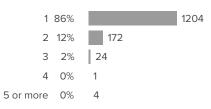




Q.7: What can your child's school do to help make it easier to attend classes or events that might interest you? (Please SELECT ALL THAT APPLY)

Provide childcare	4%	72
Provide transportation	4%	68
Provide interpreters	4%	79
Personally invite you	5%	99
Make me feel welcome at the school	7%	142
Send notices about classes or events earlier	18%	353
Improve quality of classes or events	9%	164
Hold event after school/work hours	18%	343
Not applicable. I already attend all of the classes or school events I am interested in attending.	31%	594

Q.8: How many children do you have attending this school?



Q.9: What grade is your child currently in at this school? (Please select only ONE)

Pre-Kindergarten	0%	6		
Kindergarten	0%	1		
1st Grade	0%	0		
2nd Grade	0%	0		
3rd Grade	0%	0		
4th Grade	0%	2		
5th Grade	1%	13		
6th Grade	13%	1	184	
6th Grade 7th Grade		1	184	620
	44%	1	184	620 570
7th Grade	44%	1	184	
7th Grade 8th Grade	44% 41% 0%		184	
7th Grade 8th Grade 9th Grade	44% 41% 0% 0%	1	84	

Q.10: What is your relationship to the child(ren)?

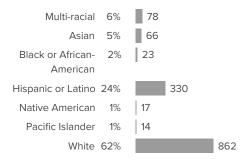
Father	18%	250	
Mother	77%		1079
Stepfather	1%	9	
Stepmother	1%	9	
Grandfather	0%	4	
Grandmother	1%	17	
Uncle	0%	2	
Aunt	0%	6	
Guardian	1%	13	
Other (Please specify)	1%	8	

Q.11: Does your child receive free or reduced price



lunch? member of your household has obtained? (Please select only ONE) Yes 27% 376 No schooling 0% 5 No 71% 1000 completed or less 26 Choose not to answer 2% than 1 year Kindergarten, 2% 33 elementary, or middle school (grades 1-8) Some high school 4% I. 52 159 Graduated high 11% school Some college 16% 228 154 Associate's degree 11% (including occupational or academic degrees) Bachelor's degree 24% 338 (BA, BS) Master's degree (MA, 24% 328 MS, MEd, MSW) Doctorate degree 90 6%

Q.13: What is your race or ethnicity? (Please select only ONE.)



Q.14: What are the best ways for the school to communicate with you about your child's education? (Please SELECT ALL THAT APPLY)

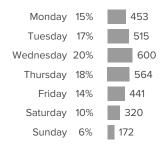
Q.12: What is the highest level of education any

Mail	6%	341
Email	20%	1154
Telephone	13%	724
Text messages	15%	873
Website	3%	155
Infinite Campus Parent Portal	10%	566
Face-to-face meetings	8%	435
Notices brought home by student	6%	323
Teachers contact me	9%	511
Principal contacts me	5%	285
Social media	1%	64
Counselor contacts me	6%	334
Other	0%	17

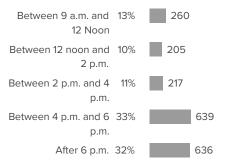
(MD, JD, PhD, EdD)



Q.15: What is the best day of the week for you to attend school workshops or events? (Please SELECT ALL THAT APPLY)



Q.16: What is the best time of day for you to attend school workshops or events? (Please SELECT ALL THAT APPLY)





Overall quality

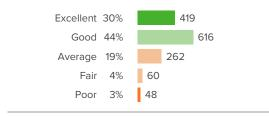
Your average

74% 1,420 responses

District average: **77%** Washoe County School District

How did family members respond?

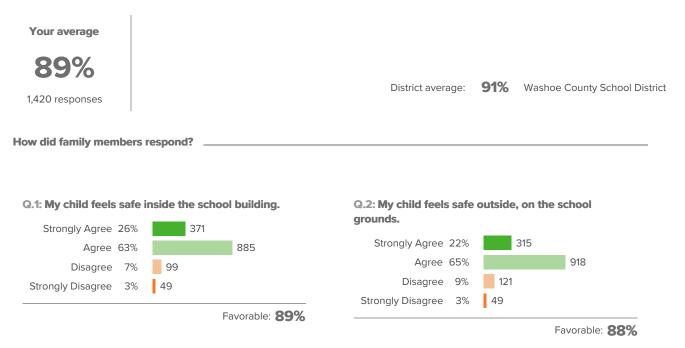
Q.1: How would you rate the quality of education your child's school has provided this year?



Favorable: 74%




Physical safety



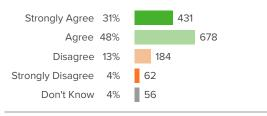


Quality education



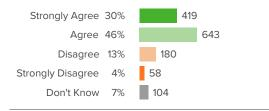
How did family members respond?

Q.1: My child is receiving the kind of instruction that is appropriate for his or her abilities.



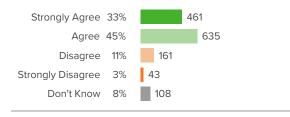
Favorable: 82%

Q.3: My child's teacher(s) provide my child with all of the accommodations needed to do well in his or her classes.



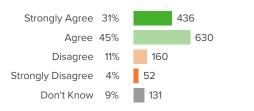
Favorable: 82%

Q.2: My child's teacher(s) set high expectations for my child's individual learning.



Favorable: 84%

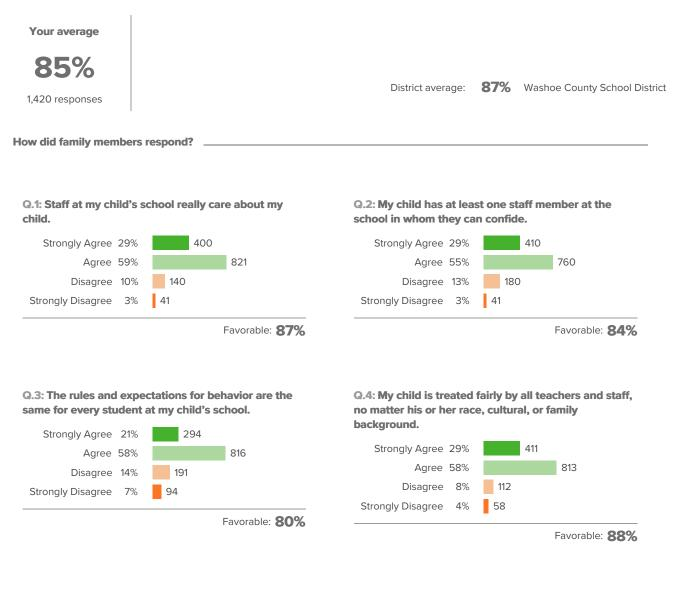
Q.4: If my child needs extra help, the teacher(s) are available.



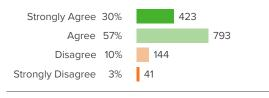
Favorable: 83%



Relationships/ respect



Q.5: I have at least one staff member I can contact when I want to discuss my child's education.



Favorable: 87%

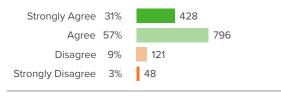


School leadership



How did family members respond?

Q.1: The principal makes decisions that are in the best interest of all the children at this school.

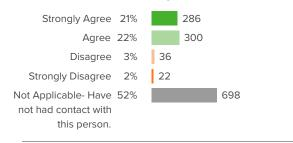


Favorable: 88%

Q.2: Have you had an issue or concern to discuss with the principal or assistant principal this year?

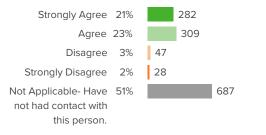


Q.4: When I have had an issue or concern to discuss with the principal or assistant principal...He or she was courteous and listened to my concerns.



Favorable: 91%

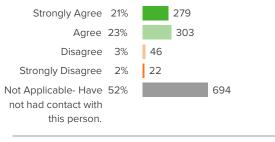
Q.3: When I have had an issue or concern to discuss with the principal or assistant principal...He or she was available to talk to me.



Favorable: 89%



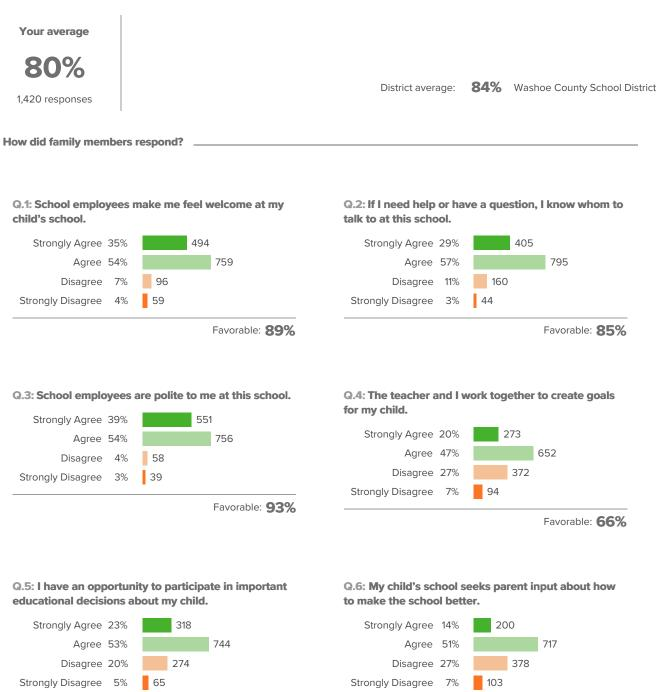
Q.5: When I have had an issue or concern to discuss with the principal or assistant principal...He or she responded to my concerns in a professional manner, whether or not he or she agreed with me.



Favorable: 90%



Supportive place

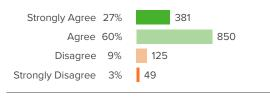


Favorable: **76%**

Favorable: 66%



Q.7: School employees provide quality customer service at this school.



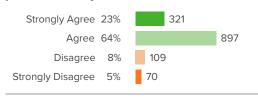
Favorable: 88%



Transportation



Q.1: I am satisfied with the drop-off/pick-up procedures at my child's school.



Favorable: 87%